

TPS boxes are 100% recyclable, can be folded and re-used for several years, offering an ergonomic and space solution for the storage and transport. Our offers the TPS box capable of fulfilling our customers requirements and needs. Its structure provides a complete adaption to intensive use in the logistic field and specially in closed loops.





## **TECHNICAL INFORMATION**

#### **External dimensions:**

Long: 1200 mm
Width: 800 mm
Height: **H**+140 mm
Height folded (S.S): 300 mm
Stacking height: **H**+120 mm

**H=** Sleeve height

#### **Internal dimensions:**

**STANDARD**Long: 1160 mm

SANDWICH SYST.

1145 mm

Width: 760 mm 745 mm
Height: **H**-70 mm

H-70 mm

Weight: (± 3%)

Pallet: 11.3 kg Lid: 6.3 kg

Sleeve: 12.9\*H /1000 kg

Skids: 3.0 kg

**Maximum \*load:** 400 kg - Stacked static (1+3) 1200 kg

- In rack with skids: 400 kg

\*Uniform load with sleeve 3000 gr/m2

**Temperature:** 

Use : between -10°C and 40°C

**Materials: PPC** 

-Pallet, lid, skids: recycled material-Sleeve: recycled or virgin material

#### **Characteristics**

- Pallet, lid and skids on one injection.
- Easy assembly and handling
- Manufactured in 100% recycled materials
- Without metallic reinforcements
- Nestable pallet and lid
- Entries: four-way
- 4 locking devices in pallet and lid
- Sleeve standard thickness: 10 mm
- Sleeve standard weight: 3000 gr/m2
- Sleeve height until 1580 mm (by customer request).
- Freestanding sleeve inside the box:
- -Until 760 mm height, folded in 'M';
- -From 761 mm height to 1160 mm folded in 'Z';

#### **Options**

- Windows in sleeve ( standar 800x350 mm).
- Open or closed edge (in the sleeve)
- Handles on the lid
- Without locking devices in the lid (minimum purchase order).
- Skids for use in roller paths or rack until 400 kg (increasing the height in 20 mm)
- Document bags
- · Personalized screen printing
- Sandwich folded system with short sleeve (height 160 mm).
- Sleeve weights: 2000, 2500, 3000, 3500 and 4000 gr /m2.
- ESD quality

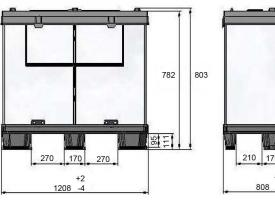





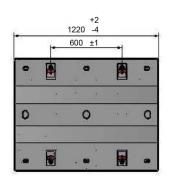


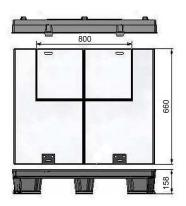


## **TECHNICAL DRAWING**









# **RETURN SYSTEMS**

SANDWICH SYSTEMS

STANDART SYSTEMS

# **EMPTY RETURN: 8 BOXES**

- 1 sleeve folded inside the box.- ratio= 3:8 ( with 1+2 loaded) 3:8 ( with 1+2 loaded)

1:4 ( with 1+1 loaded)

# **EMPTY RETURN: 12 BOXES**

- **11** sleeves folded inside the box.
- ratio= 1:4 (with 1+2 loaded )

1:6 (with 1+1 loaded )

